

## San Joaquin Valley Insurance Authority (SJVIA) Delta Dental Premium and Claims Report as of May 2020 County of Fresno and County of Tulare

MONTH-YEAR	ENROLLED	FUNDING/ PREMIUM	PAID CLAIMS	DELTA ADMIN	TOTAL EXPENSE	SURPLUS / (DEFICIT)	TOTAL EXPENSE LOSS RATIO
Jan-18	6,772	\$362,752	\$358,669	\$33,042	\$391,712	-\$28,960	107.98%
Feb-18	6,769	\$359,841	\$319,592	\$32,861	\$352,453	\$7,388	97.95%
Mar-18	6,764	\$356,513	\$353,356	\$32,478	\$385,834	-\$29,321	108.22%
Apr-18	6,759	\$356,025	\$320,825	\$32,434	\$353,259	\$2,766	99.22%
May-18	6,766	\$352,400	\$326,445	\$32,104	\$358,548	-\$6,148	101.74%
Jun-18	6,761	\$355,588	\$279,559	\$32,394	\$311,953		87.73%
Jul-18	6,765	\$357,283	\$307,265	\$32,549	\$339,813		95.11%
Aug-18	6,776	\$359,745	\$314,402	\$32,773	\$347,174		96.51%
Sep-18	6,760	\$358,276	\$272,951	\$32,639	\$305,590		85.29%
Oct-18	6,751	\$359,337	\$321,522	\$32,736	\$354,258	\$5,080	98.59%
Nov-18	6,759	\$358,262	\$284,658	\$32,638	\$317,296	\$40,967	88.57%
Dec-18	6,776	\$381,194	\$297,758	\$34,727	\$332,484	\$48,709	87.22%
Jan-19	6,988	\$380,200	\$283,394	\$27,044	\$310,437	\$69,763	81.65%
Feb-19	7,008	\$381,256	\$328,492	\$27,121	\$355,613	\$25,643	93.27%
Mar-19	7,011	\$381,252	\$312,472	\$27,133	\$339,605	\$41,648	89.08%
Apr-19	7,019	\$381,713	\$326,743	\$27,164	\$353,906	\$27,807	92.72%
May-19	7,047	\$383,281	\$360,557	\$27,272	\$387,829	-\$4,548	101.19%
Jun-19	7,052	\$383,773	\$299,790	\$27,291	\$327,081	\$56,692	85.23%
Jul-19	7,061	\$384,202	\$284,717	\$27,326	\$312,043	\$72,159	81.22%
Aug-19	7,077	\$384,829	\$378,664	\$27,388	\$406,052	-\$21,223	105.51%
Sep-19	7,053	\$383,193	\$290,558	\$27,295	\$317,853		82.95%
Oct-19	7,069	\$384,317	\$387,679	\$27,357	\$415,036	-\$30,719	107.99%
Nov-19	7,059	\$384,005	\$281,440	\$27,318	\$308,759	\$75,247	80.40%
Dec-19	7,079	\$397,535	\$245,415	\$27,396	\$272,810	\$124,725	68.63%
Jan-20	7,300	\$401,910	\$365,829	\$28,251	\$394,080		98.05%
Feb-20	7,284	\$401,235	\$374,648	\$28,189	\$402,837	-\$1,603	100.40%
Mar-20	7,308	\$402,164	\$301,949	\$28,282	\$330,231	\$71,933	82.11%
Apr-20	7,288	\$400,881	\$127,803	\$28,205	\$156,007	\$244,874	38.92%
May-20	7,310	\$402,682	\$122,396	\$28,290	\$150,686	\$251,996	37.42%
2015	6,457	\$4,496,865	\$3,763,409	\$401,012	\$4,164,420	\$332,444	92.61%
2016	6,513	\$4,352,090	\$3,781,762	\$398,905	\$4,180,667	\$171,423	96.06%
2017	6,651	\$4,366,446	\$3,718,565	\$399,748	\$4,118,313	\$248,133	94.32%
2018	6,765	\$4,317,219	\$3,757,002	\$393,374	\$4,150,375	\$166,843	96.14%
2019	7,044	\$4,609,557	\$3,779,921	\$327,104	\$4,107,025	\$502,533	89.10%
2020 YTD	7,298	\$2,008,871	\$1,292,625	\$141,216	\$1,433,841	\$575,030	71.38%
Current 12 Months	7,162	\$4,710,726	\$3,460,888	\$332,588	\$3,793,476	\$917,250	80.53%

## Data Sources: Delta Dental Financial Report Package, Hourglass

Note:

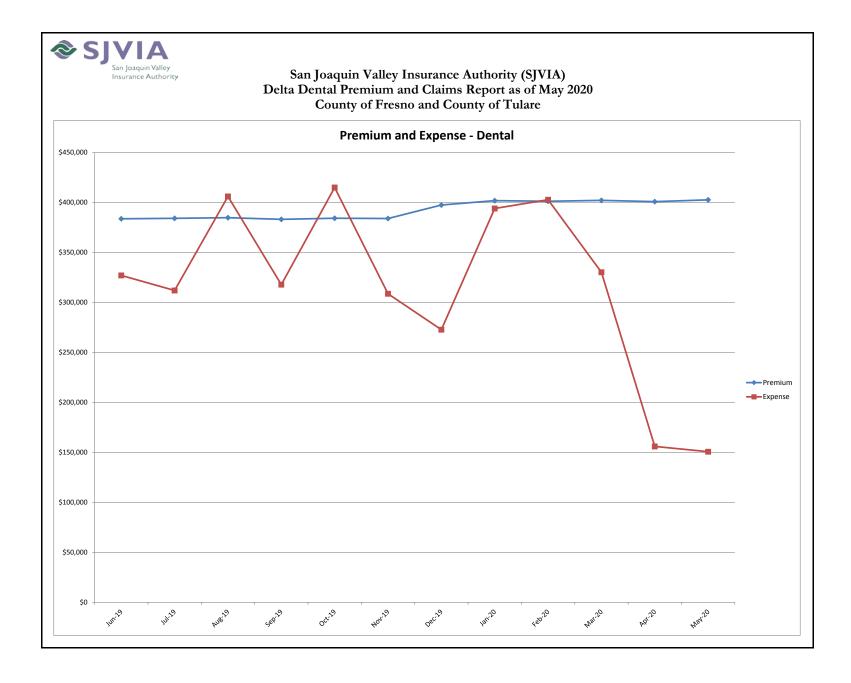
1. The above figures include all the divisions under the County of Fresno and County of Tulare.

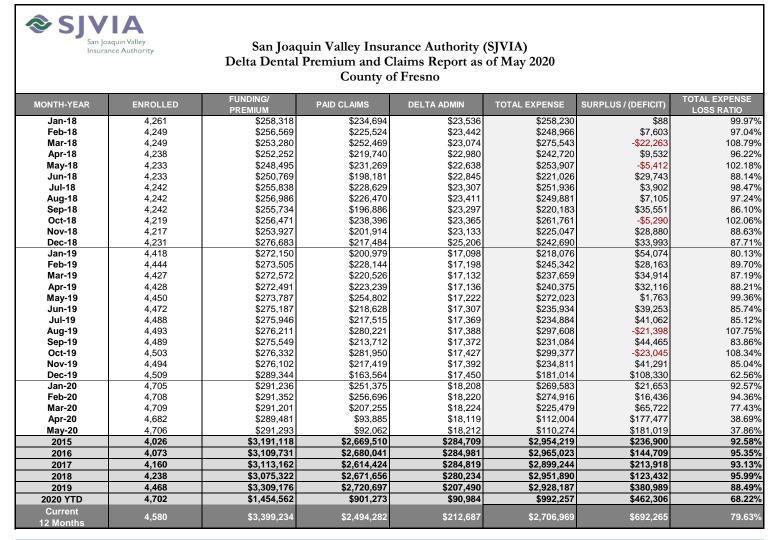
2. The number of primary enrollees may change to include retroactive additions and/or deletions in eligibility.

3. Delta Admin Fee: \$3.87 PEPM (2019); in Mar-Dec 2018, it was estimated at 9.11% of the monthly premium due to the change in Delta's reporting.

4. Effective 12/17/18, DPPO contracts changed to self-funded; DHMO remained fully insured (not included in this report).

5. Fully insured runout claims thru Mar. 2020: \$14,961.





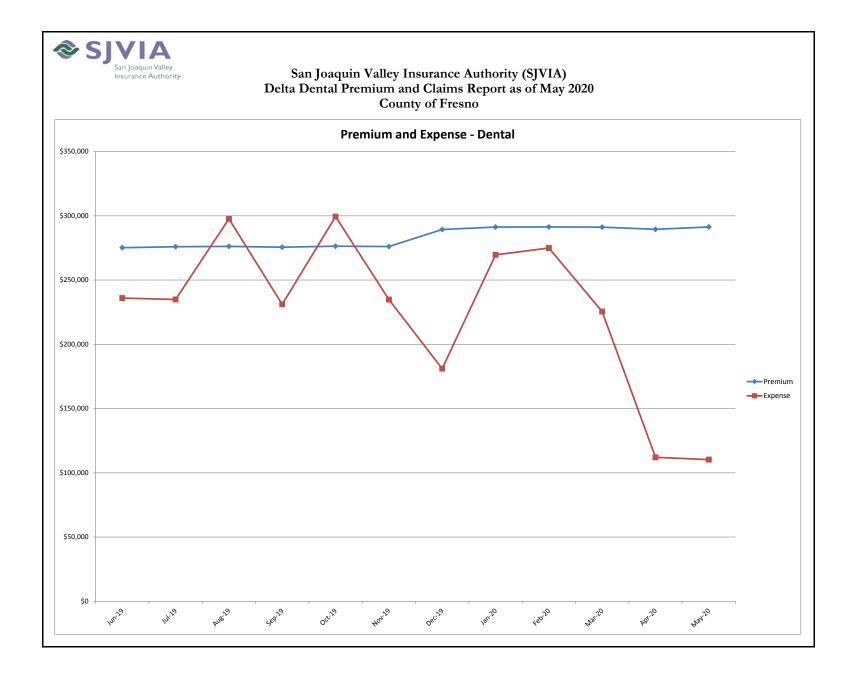
## Data Sources: Delta Dental Financial Report Package, Hourglass

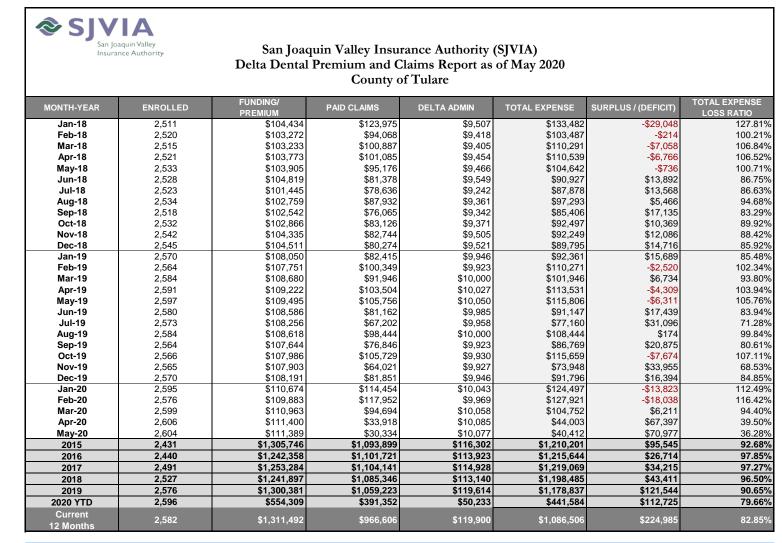
Note:

1. The number of primary enrollees may change to include retroactive additions and/or deletions in eligibility

2. Delta Admin Fee: \$3.87 PEPM (2019); in Mar-Dec 2018, it was estimated at 9.11% of the monthly premium due to the change in Delta's reporting.

3. Effective 12/17/18, DPPO contracts changed to self-funded; DHMO remained fully insured (not included in this report).





## Data Sources: Delta Dental Financial Report Package, Hourglass

Note:

1. The number of primary enrollees may change to include retroactive additions and/or deletions in eligibility

2. Delta Admin Fee: \$3.87 PEPM (2019); in Mar-Dec 2018, it was estimated at 9.11% of the monthly premium due to the change in Delta's reporting.

3. Effective 12/17/18, DPPO contracts changed to self-funded; DHMO remained fully insured (not included in this report).

