

San Joaquin Valley Insurance Authority (SJVIA) Delta Dental Premium and Claims Report as of February 2020 County of Fresno and County of Tulare

MONTH-YEAR	ENROLLED	FUNDING/ PREMIUM	PAID CLAIMS	DELTA ADMIN	TOTAL EXPENSE	SURPLUS / (DEFICIT)	TOTAL EXPENSE LOSS RATIO
Jan-17	6,685	\$367,216	\$371,915	\$33,659	\$405,573	-\$38,358	110.45%
Feb-17	6,664	\$366,591	\$304,112	\$33,602	\$337,713	\$28,878	92.12%
Mar-17	6,643	\$364,855	\$381,131	\$33,442	\$414,573	-\$49,719	113.63%
Apr-17	6,615	\$363,316	\$293,138	\$33,301	\$326,439	\$36,877	89.85%
May-17	6,628	\$363,243	\$317,709	\$33,294	\$351,004	\$12,239	96.63%
Jun-17	6,624	\$364,211	\$308,364	\$33,383	\$341,747	\$22,464	93.83%
Jul-17	6,642	\$362,305	\$275,891	\$33,209	\$309,100	\$53,205	85.31%
Aug-17	6,665	\$364,405	\$321,905	\$33,401	\$355,306	\$9,099	97.50%
Sep-17	6,652	\$364,732	\$276,901	\$33,436	\$310,337	\$54,395	85.09%
Oct-17	6,629	\$361,188	\$288,263	\$33,113	\$321,376	\$39,812	88.98%
Nov-17	6,668	\$363,185	\$311,348	\$33,025	\$344,374	\$18,811	94.82%
Dec-17	6,695	\$361,200	\$267,888	\$32,881	\$300,770	\$60,430	83.27%
Jan-18	6,772	\$362,752	\$358,669	\$33,042	\$391,712	-\$28,960	107.98%
Feb-18	6,769	\$359,841	\$319,592	\$32,861	\$352,453	\$7,388	97.95%
Mar-18	6,764	\$356,513	\$353,356	\$32,478	\$385,834	-\$29,321	108.22%
Apr-18	6,759	\$356,025	\$320,825	\$32,434	\$353,259	\$2,766	99.22%
May-18	6,766	\$352,400	\$326,445	\$32,104	\$358,548	-\$6,148	101.74%
Jun-18	6,761	\$355,588	\$279,559	\$32,394	\$311,953	\$43,635	87.73%
Jul-18	6,765	\$357,283	\$307,265	\$32,549	\$339,813	\$17,470	95.11%
Aug-18	6,776	\$359,745	\$314,402	\$32,773	\$347,174	\$12,571	96.51%
Sep-18	6,760	\$358,276	\$272,951	\$32,639	\$305,590	\$52,686	85.29%
Oct-18	6,751	\$359,337	\$321,522	\$32,736	\$354,258	\$5,080	98.59%
Nov-18	6,759	\$358,262	\$284,658	\$32,638	\$317,296	\$40,967	88.57%
Dec-18	6,776	\$381,194	\$297,758	\$34,727	\$332,484	\$48,709	87.22%
Jan-19	6,988	\$380,200	\$283,394	\$27,044	\$310,437	\$69,763	81.65%
Feb-19	7,008	\$381,256	\$328,492	\$27,121	\$355,613	\$25,643	93.27%
Mar-19	7,011	\$381,252	\$312,472	\$27,133	\$339,605	\$41,648	89.08%
Apr-19	7,019	\$381,713	\$326,743	\$27,164	\$353,906	\$27,807	92.72%
May-19	7,047	\$383,281	\$360,557	\$27,272	\$387,829	-\$4,548	101.19%
Jun-19	7,052	\$383,773	\$299,790	\$27,291	\$327,081	\$56,692	85.23%
Jul-19	7,061	\$384,202	\$284,717	\$27,326	\$312,043	\$72,159	81.22%
Aug-19	7,077	\$384,829	\$378,664	\$27,388	\$406,052	-\$21,223	105.51%
Sep-19	7,053	\$383,193	\$290,558	\$27,295	\$317,853	\$65,340	82.95%
Oct-19	7,069	\$384,317	\$387,679	\$27,357	\$415,036	-\$30,719	107.99%
Nov-19	7,059	\$384,005	\$281,440	\$27,318	\$308,759	\$75,247	80.40%
Dec-19	7,079	\$397,535	\$245,415	\$27,396	\$272,810	\$124,725	68.63%
Jan-20	7,300	\$401,910	\$365,829	\$28,251	\$394,080	\$7,830	98.05%
Feb-20	7,284	\$401,235	\$374,648	\$28,189	\$402,837	-\$1,603	100.40%
2015	6,457	\$4,496,865	\$3,763,409	\$401,012	\$4,164,420	\$332,444	92.61%
2016	6,513	\$4,352,090	\$3,781,762	\$398,905	\$4,180,667	\$171,423	96.06%
2017	6,651	\$4,366,446	\$3,718,565	\$399,748	\$4,118,313	\$248,133	94.32%
2018	6,765	\$4,317,219	\$3,757,002	\$393,374	\$4,150,375	\$166,843	96.14%
2019	7,044	\$4,609,557	\$3,779,921	\$327,104	\$4,107,025	\$502,533	89.10%
2020 YTD	7,292	\$803,144	\$740,477	\$56,440	\$796,917	\$6,227	99.22%
Current 12 Months	7,093	\$4,651,245	\$3,908,512	\$329,380	\$4,237,891	\$413,354	91.11%

Data Sources: Delta Dental Financial Report Package, Hourglass

Note:

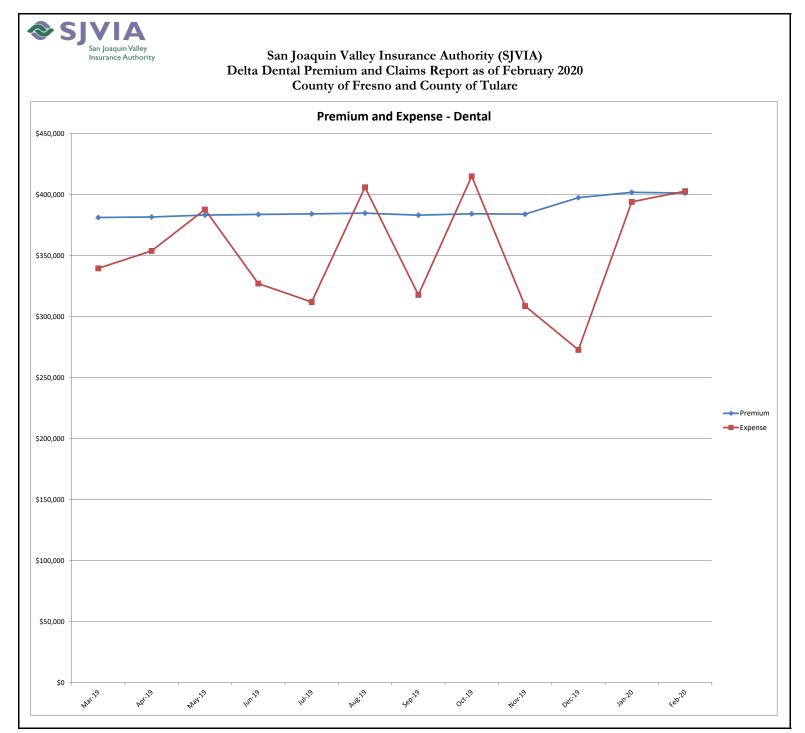
1. The above figures include all the divisions under the County of Fresno and County of Tulare.

2. The number of primary enrollees may change to include retroactive additions and/or deletions in eligibility.

3. Delta Admin Fee: \$3.87 PEPM (2019); in Mar-Dec 2018, it was estimated at 9.11% of the monthly premium due to the change in Delta's reporting.

4. Effective 12/17/18, DPPO contracts changed to self-funded; DHMO remained fully insured (not included in this report).

5. Fully insured runout claims thru Feb. 2020: \$129,152.



San Joaquin Valley Insurance Authority (SJVIA) Delta Dental Premium and Claims Report as of February 2020 County of Fresno										
MONTH-YEAR	ENROLLED	FUNDING/ PREMIUM	PAID CLAIMS	DELTA ADMIN	TOTAL EXPENSE	SURPLUS / (DEFICIT)	TOTAL EXPENSE LOSS RATIO			
Jan-17	4,180	\$261,977	\$244,267	\$24,008	\$268,275	-\$6,298	102.40%			
Feb-17	4,173	\$261,255	\$204,523	\$23,942	\$228,465	\$32,790	87.45%			
Mar-17	4,150	\$260,156	\$265,391	\$23,841	\$289,232	-\$29,076	111.18%			
Apr-17	4,137	\$258,358	\$195,802	\$23,677	\$219,479	\$38,879	84.95%			
May-17	4,153	\$259,545	\$218,926	\$23,785	\$242,711	\$16,833	93.51%			
Jun-17	4,160	\$260,044	\$229,471	\$23,831	\$253,302	\$6,741	97.41%			
Jul-17	4,157	\$259,656	\$207,181	\$23,796	\$230,977	\$28,679	88.95%			
Aug-17	4,165	\$259,437	\$237,435	\$23,776	\$261,211	-\$1,774	100.68%			
Sep-17	4,160	\$259,062	\$200,344	\$23,746	\$224,091	\$34,971	86.50%			
Oct-17	4,140	\$257,743	\$201,996	\$23,627	\$225,622	\$32,121	87.54%			
Nov-17	4,160	\$258,583	\$215,530	\$23,433	\$238,963	\$19,620	92.41%			
Dec-17	4,187	\$257,345	\$193,557	\$23,358	\$216,915	\$40,431	84.29%			
Jan-18	4,261	\$258,318	\$234,694	\$23,536	\$258,230	\$88	99.97%			
Feb-18	4,249	\$256,569	\$225,524	\$23,442	\$248,966	\$7,603	97.04%			
Mar-18	4,249	\$253,280	\$252,469	\$23,074	\$275,543	-\$22,263	108.79%			
Apr-18	4,238	\$252,252	\$219,740	\$22,980	\$242,720	\$9,532	96.22%			
May-18	4,233	\$248,495	\$231,269	\$22,638	\$253,907	-\$5,412	102.18%			
Jun-18	4,233	\$250,769	\$198,181	\$22,845	\$221,026	\$29,743	88.14%			
Jul-18	4,242	\$255,838	\$228,629	\$23,307	\$251,936	\$3,902	98.47%			
Aug-18	4,242	\$256,986	\$226,470	\$23,411	\$249,881	\$7,105	97.24%			
Sep-18	4,242	\$255,734	\$196,886	\$23,297	\$220,183	\$35,551	86.10%			
Oct-18	4,219	\$256,471	\$238,396	\$23,365	\$261,761	-\$5,290	102.06%			
Nov-18	4,217	\$253,927	\$201,914	\$23,133	\$225,047	\$28,880	88.63%			
Dec-18	4,231	\$276,683	\$217,484	\$25,206	\$242,690	\$33,993	87.71%			
Jan-19	4,418	\$272,150	\$200,979	\$17,098	\$218,076	\$54,074	80.13%			
Feb-19	4,444	\$273,505	\$228,144	\$17,198	\$245,342	\$28,163	89.70%			
Mar-19	4,427	\$272,572	\$220,526	\$17,132	\$237,659	\$34,914	87.19%			
Apr-19	4,428	\$272,491	\$223,239	\$17,136	\$240,375	\$32,116	88.21%			
May-19	4,450	\$273,787	\$254,802	\$17,222	\$272,023	\$1,763	99.36%			
Jun-19	4,472	\$275,187	\$218,628	\$17,307	\$235,934	\$39,253	85.74%			
Jul-19	4,488	\$275,946	\$217,515	\$17,369	\$234,884	\$41,062	85.12%			
Aug-19	4,493	\$276,211	\$280,221	\$17,388	\$297,608	-\$21,398	107.75%			
Sep-19	4,489	\$275,549	\$213,712	\$17,372	\$231,084	\$44,465	83.86%			
Oct-19	4,503	\$276,332	\$281,950	\$17,427	\$299,377	-\$23,045	108.34%			
Nov-19	4,494	\$276,102	\$217,419	\$17,392	\$234,811	\$41,291	85.04%			
Dec-19	4,509	\$289,344	\$163,564	\$17,450	\$181,014	\$108,330	62.56%			
Jan-20	4,705	\$291,236	\$251,375	\$18,208	\$269,583	\$21,653	92.57%			
Feb-20	4,708	\$291,352	\$256,696	\$18,220	\$274,916	\$16,436	94.36%			
2015	4,026	\$3,191,118	\$2,669,510	\$284,709	\$2,954,219	\$236,900	92.58%			
2016	4,073	\$3,109,731	\$2,680,041	\$284,981	\$2,965,023	\$144,709	95.35%			
2017	4,160	\$3,113,162	\$2,614,424	\$284,819	\$2,899,244	\$213,918	93.13%			
2018	4,238	\$3,075,322	\$2,671,656	\$280,234	\$2,951,890	\$123,432	95.99%			
2019	4,468	\$3,309,176	\$2,720,697	\$207,490	\$2,928,187	\$380,989	88.49%			
2020 YTD	4,707	\$582,587	\$508,071	\$36,428	\$544,499	\$38,088	93.46%			
Current 12 Months	4,514	\$3,346,109	\$2,799,646	\$209,622	\$3,009,268	\$336,840	89.93%			

Data Sources: Delta Dental Financial Report Package, Hourglass

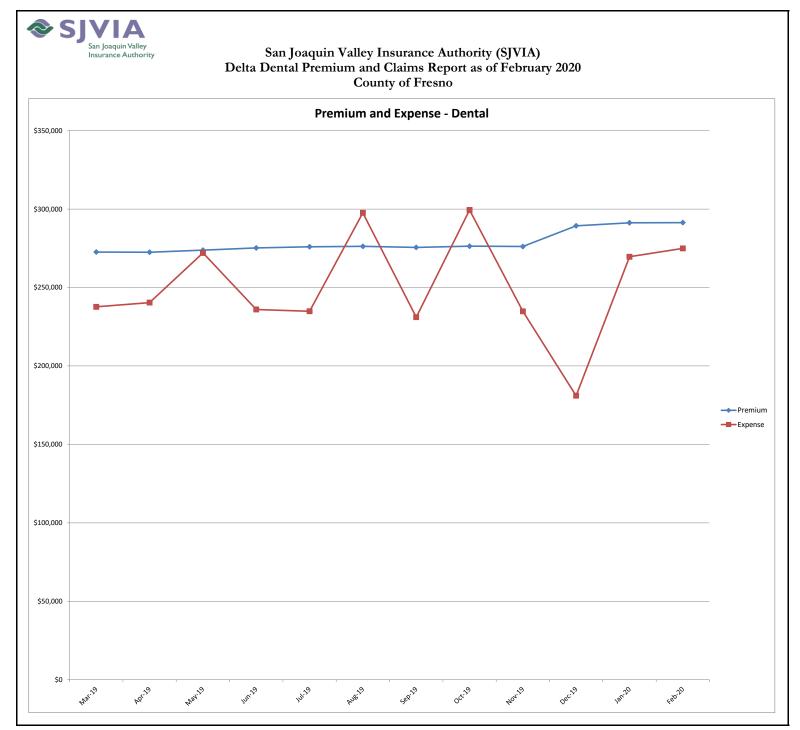
Note:

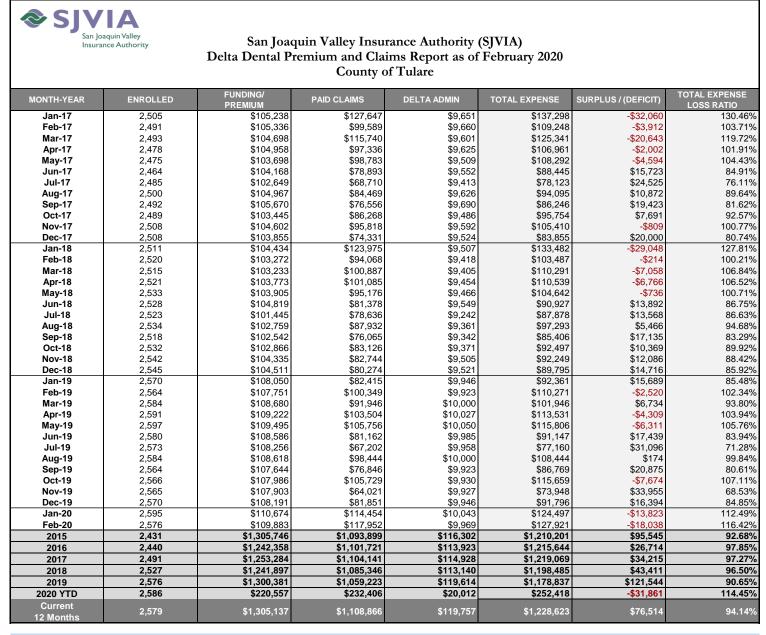
Г

1. The number of primary enrollees may change to include retroactive additions and/or deletions in eligibility.

2. Delta Admin Fee: \$3.87 PEPM (2019); in Mar-Dec 2018, it was estimated at 9.11% of the monthly premium due to the change in Delta's reporting.

3. Effective 12/17/18, DPPO contracts changed to self-funded; DHMO remained fully insured (not included in this report).





Data Sources: Delta Dental Financial Report Package, Hourglass

Note:

1. The number of primary enrollees may change to include retroactive additions and/or deletions in eligibility.

2. Delta Admin Fee: \$3.87 PEPM (2019); in Mar-Dec 2018, it was estimated at 9.11% of the monthly premium due to the change in Delta's reporting.

3. Effective 12/17/18, DPPO contracts changed to self-funded; DHMO remained fully insured (not included in this report).

